ASD 14 ARNESON SURFACE DRIVE

DESCRIPTION

BRONZE IN-LINE (ASD14BIL)

Bronze thrust assembly Internal lube oil reservoir Steering cylinder with external hoses and fittings Trim cylinder with external hoses and fittings Standard (or optional longer) fin Installation manual, owners manual and drive ball wrench (one per ship set)



ACCESSORIES

Anode kit Cylinder position indicator kits with gauge Hydraulic power steering system Gearbox adapter Driveline (cardan shaft) Companion (input) flange Tie-bar (mechanical or hydraulic – for multiple engine vessels) Inboard cylinder mounting kit Propeller

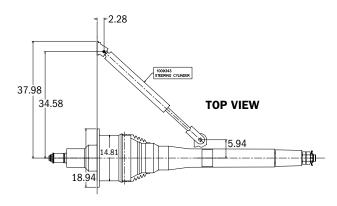
TECHNICAL DATA – ASD14BIL

Reduction Ratio	1.00:1
Maximum Input Torque	8000 ft-lbs
Unit Weight	1135 lbs
Overall Length from Transom	71 in
Nominal Shaft Diameter	3.5 in
Steering Angle Degree	40 degrees
Trim Angle Degree	15 degrees

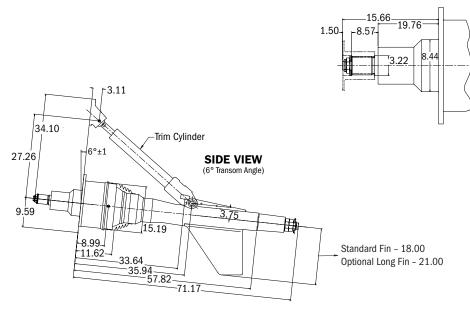


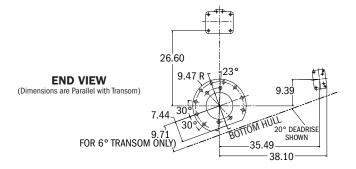
Contact your local Twin Disc representative for engineering specifications. Specifications subject to change without prior notice in the interest of continual product improvement.

ASD 14 IN-LINE SURFACE DRIVE SCHEMATICS



INPUT SHAFT DETAIL





Twin Disc, Incorporated reminds users of these products that their safe operation depends on use in compliance with engineering information provided in our catalog. Users are also reminded that safe operation depends on proper installation, operation and routine maintenance and inspection under prevailing conditions. It is the responsibility of users (and not Twin Disc, Incorporated) to provide and install guards or safety devices which may be required by recognized safety standards or by the Occupational Safety and Health Act of 1970 and its subsequent provisions.

Twin Disc, Incorporated Racine, Wisconsin 53403 USA Phone +1-262-638-4000 Fax +1-262-638-4482 www.twindisc.com

> TD-Bulletin-ASD14 © 2009, Twin Disc, Incorporated Printed in the USA – 04/2009

United States of America • Australia • Belgium • France • Italy • Singapore • Switzerland